The role of ground-based robotic observatories in satel ite projects v. šimon eesa F. Munz, J. Štrobl, P. Kubánek, P. Sobotka, M. Nekola, M. Kocka, R. Integra Urban et al.

Astronomical Institute, Academy of Sciences 251 65 Ondrejov, Czech Republic & ISDC, Versoix, Switzerland

Malaga Workshop 200009

Modes of observations I

- Satellite campaigns: usually ~days satellite observation, but ~ weeks campaign. Dense coverage during satellite observation required. Magnitudes typically 12-18.
- In addition to that, planned observations of optically variable sources by satellites can be supported by optical ground based observations
- Monitoring for triggering satellite ToO observations: in most cases, 1 point/day is enough. Magnitudes typically 12-18. Example: ToO proposal on blazars

Modes of observations II

- Providing optical data for non-triggered satellite observations (e.g. INTEGRAL 2002-2012). Typically 1 point/day is enough. Magnitudes typically 10 – 18.
- Alert follow-up observations. Need fast response, better (but not necessarily) automated. Even site with non automated instrumentation has chance due to observational/weather constraints. Mostly GRBs. Expected magn 6 – >22.

Modes of observations III

- Verifying suggested identifications. Typical magnitudes 10 20. Preferred response within days or a week. Photometry both with good sampling as well as moderate sampling, photometry with filters, spectroscopy (including low dispersion).
- Optical supplementary analyses of HE sources (for complex multispectral analyses) Typical magnitudes 10 20.
 Photometry both with good sampling as well as moderate sampling, photometry with filters, spectroscopy (including low dispersion).

Need for optical monitoring

- As it will be shown later, very common is the situation when we have satellite (e.g. HE) monitoring data covering up to ~ years, but we do not have simultaneous optical data
- At the same time, the most important goal is to recognize active states of the sources (flares, high states, etc) either to trigger the satellite observations, or, alternatively, to be able to concentrate of archival satellite data for that's periods
- In this aspect, robotic observatories can effectively contribute

The Role of Monitors I

- Some types of astrophysical objects exhibit rare flares for which satellite observations are important
- These events cannot be monitored by satellites itself in most cases
- These events can be effectively monitored by ground based RT generating ToO triggers for satellite with ToO regime

Role of Monitors II

- The monitors, in contrast to alert telescopes, can deliver optical photometric data for objects prior and during the active/flaring states WF coverage is important to cover as much sources as possible
- Physically important: need to have this mode in robotic telescopes
- RT with reasonably large FOV, doing regular sky surveys, or with an attached WF camera, can serve as a monitoring device.

The Role of Monitors III

 In some cases, even post-flare monitoring is important as shown by magnetar flare in odrer to (1) detect the magnetar flares (2) detect possible recurrence

Role 1

- Identification and Classification of High Energy Sources
- Providing LCs for these sources (in many cases, not available so far)
- For many INTEGRAL gamma ray sources we have gamma ray LCs but not optical

Identification of HE sources

- The RT can also serve as a effective tool in identification and classification of HE sources by optical monitoring and consequent detailed optical analyses of the error box content
- Many of the HE are optically variable and hence can be identified (and classified) by their optical variability

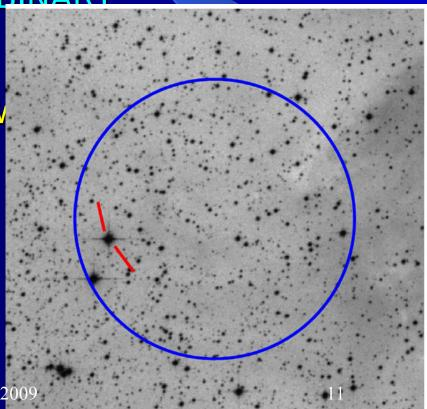
IGR J11305-6256

RA 2000: 11 31 06.9111 [5] DEC2000: -62 56 48.931 [5]

Class: HIGH MASS X-RAY BINARY Type: Be/X BINARY

Example how identification v

Recent identification of newly detected INTEGRAL and Swift gamma-ray sources leads to finding new optical counterparts of HE sources. They are in many Malaga Workshop 2009 cases variable.

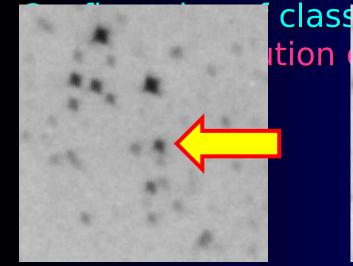


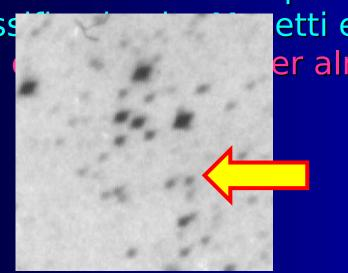
IGR J12349-6434 = RT Cru

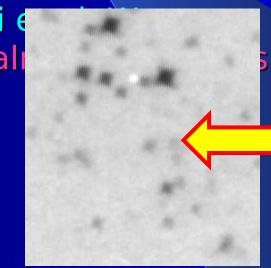
hard X-ray symbiotic star on historical Leiden Franklin Adams Plates

INTEGRAL gamma-ray source visible on astronomical plates taken by 100 years old optical talescope 80 years ago

Violent (amplitude 3 magnitudes) optical brightness variations identified on the historical plates







See poster 1 by Hudec et al for more details on 2007 TEGRAL sources on astronolical

Role 2

 Delivering Supplementary Optical Data for HE satellites incl. triggering ToO observations
 Example: ESA INTEGRAL

Detected CVs

GCVS Name	RA (2000)	DEC (2000)	Object Type
<u>IGR J00234+6141</u>	00:22:57.63	+61:41:07.8	dq
<u>V709 Cas</u>	00:28:48.84	+59:17:22.3	dq
<u>XY Ari</u>	02:56:08.10	+19:26:34.0	dq
<u>GK Per</u>	03:31:12.01	+43:54:15.4	na/dq
<u>V1062 Tau</u>	05:02:27.47	+24:45:23.4	dq
<u>TV Col</u>	05:29:25.52	-32:49:04.0	dq
IGR J05346-5759	05:34:50.60	-58:01:40.7	vy:
<u>BY Cam</u>	05:42:48.77	+60:51:31.5	am
<u>MU Cam</u>	06:25:16.18	+73:34:39.2	dq
IGR J08390-4833	08:38:49.11	-48:31:24.7	cv
XSS J12270-4859	12:27:58.90	-48:53:44.0	dq
<u>V834 Cen</u>	14:09:07.30	-45:17:16.2	am
IGR J14536-5522	14:53:41.06	-55:21:38.7	dq
IGR J15094-6649	15:09:26.01	-66:49:23.3	dq
<u>NY Lup</u>	15:48:14.59	-45:28:40.5	dq
IGR J16167-4957	16:16:37.20	-49:58:47.5	dq:
IGR J16500-3307	16:49:55.64	-33:07:02.0	dq
<u>V2400 Oph</u>	17:12:36.43	-24:14:44.7	dq
IGR J17195-4100	17:19:35.60	-41:00:54.5	dq:
IGR J17303-0601	17:30:21.90	-05:59:32.1	dq
<u>V2487 Oph</u>	17:31:59.80	-19:13:56.0	na
AM Her	18:16:13.33	+49:52:04.3	am
IGR J18173-2509	18:17:22.25	-25:08:42.9	cv
<u>V1223 Sgr</u>	18:55:02.31	-31:09:49.6	dq
IGR J19267+1325	19 26 27.03	+13 22 03.2	cv
<u>V1432 Aql</u>	19:40:11.42	-10:25:25.8	am
<u>V2306 Cyg</u>	19:58:14.48	+32:32:42.2	dq
<u>V2069 Cyg</u>	21:23:44.84	+42:18:01.8	dq:
<u>IGR J21335+5105</u>	21:33:43.65	+51:07:24.5	dq
<u>SS Cyg</u>	21:42:42.80	+43:35:09.9	ugss
FO Agr	22:17:55.39	-08:21:03.8	dq
<u>AO Psc</u>	22:55:17.99	-03:10:40.0	dq

32 CVs detected by the ESA INTEGRAL satellite in hard Xrays

Cataclysmic Variables as Astrophysical Laboratory

The optical LC of V834 Cen during the lifetime of INTEGRAL

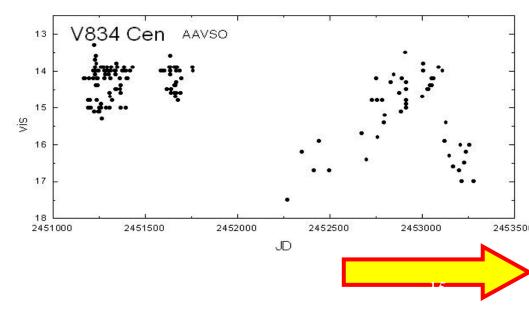
 V834 Cen is a polar of AM Her class

It shows active and inactive states. Optical monitoring of sources is important as it can indicate active intervals when the object is expected to be active also in gamma-rays

Comparing optical and gamma-ray activity is difficult in This polar was probably detected by IBIS since it was in high (active) state.

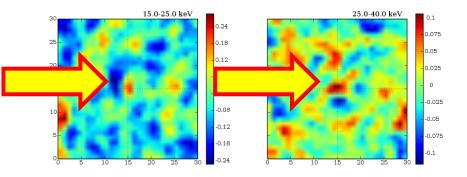
This may explain why some CVs have been detected by IBIS and some not.

operation



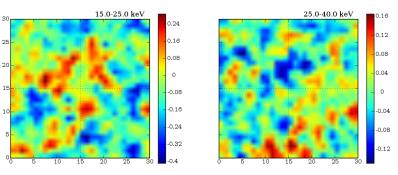
V834 Cen in optical high and low state





IBIS image at optical active state 14 mag Object detected

V834 Cen [centered at 212.28,-45.29]



IBIS image at optical low state 17 mag

It can be an explanated with why some cy are visible and

V1223 Sgr: Indications for flaring activity:

Most significantly detected CV in the IBIS survey, with a significance of 38 sigma in the 20-40 keV final mesaic

Accretion via disk

Bright X-ray source (4U 1849–31)

Seen by IBIS (flare lasting for




Figure 2. 20-30 keV images of IBIS revolution 61, ScWs 97-103 (left to right). The location of V1223 Sgr is circled and the significances labelled for each ScW.

during revolution 61 (MJD 52743), peak flux

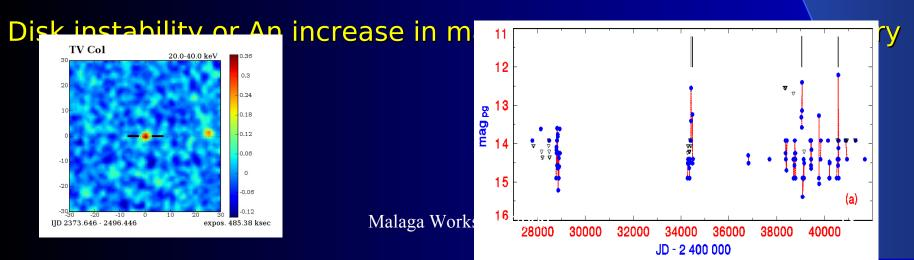
~ 3 times of average (Barlow et al., 2006)

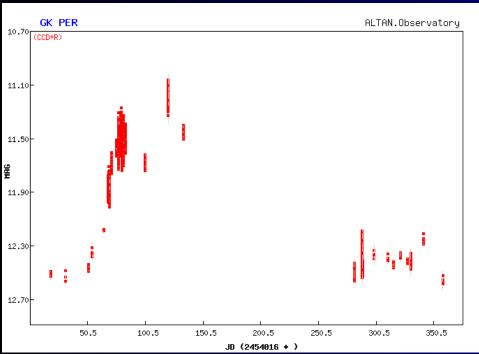
•Seen in optical by ground-based instrument (duration 6-24 hrs), but for other time intervals, Amerrongen & van Paradijs (1989)

Similar flares known also for another IPs in optical, but not in soft gamma:

Example TV Col (Hudec et al., 2005), where 12 optical flares have been observed so far, five of them on archival plates from the **Bamberg Observatory**. TV Col is an intermediate polar (IP) and the optical counterpart of the X-ray source 2A0526-328 (Cooke et al. 1978, Charles et al. 1979). This is the first cataclysmic variable (CV) discovered through its X-ray emission.

Physics of the outbursts in IPs:

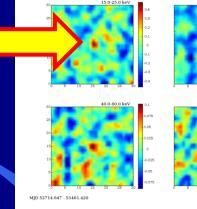





2006 flare of GK Per

755 d from last outburst

1992, 1996, 1999, 2002, and 2004 : between 1091 and 1333 d, but before roundy Workshop 2009



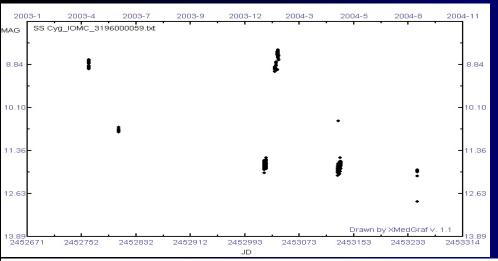
GK Per [centered at 52.80, 43.90]

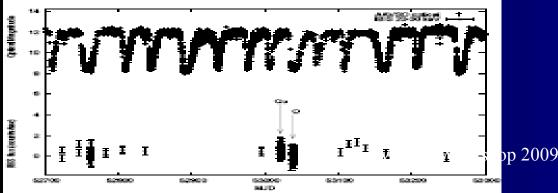


Old nova GK Per in dwarf nova-type outburst ATel #965; L. Brat (Altan Observator)

on 18 Dec 2006; 14:28 I JTValuable contributions from Valasske Mezirici, Altan and others







SS Cyg

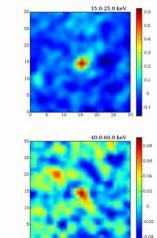
INTEGRAL gamma ray LC (IBIS) and optical LC (OMC)

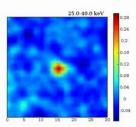
Consistent with anticorrelation known from soft X-rays


Optically bright DN with

SS Cyg [centered at 325.68, 43.59]

00







MJD 52636.663 - 54113.013

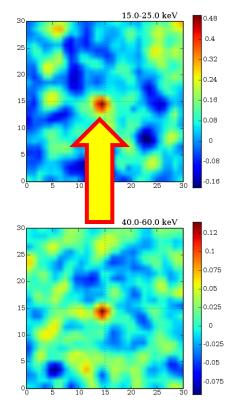
Symbiotic stars as Hard-X-ray emitters seen by INTEGRAL : RT Cru and CD -57 3057 identified with IGR sources (Masetti et al., 2005)

The origin of such hard X-ray emission from these presumably accreting, non-magnetic white dwarfs (WDs) is a mystery.

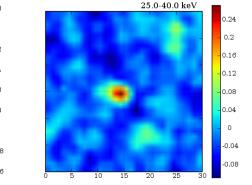
Possible explanations include: 1) boundary-layer emission from accretion onto a near-Chandrasekhar-mass WD; 2) non-thermal emission from a from an a WD not previously recognized as

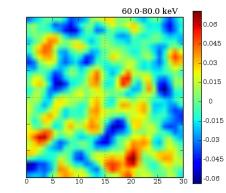
RT Cru IBIS

RT Cru [centered at 188.73,-64.57]










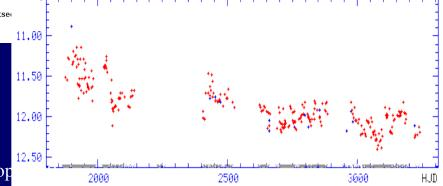
expos. 1042.03 kse

Detected up to 60 keV



IBIS light curve Optical light

ASAS 123456-6434.1 123454-6433.9 123454-6434.0



0.5 cts/s 15-25 keV

0.3 cts/s 25-40 keV In optical very 0.2 ctss/s 40-60 keVbright source <0.1 cts/s 60-80 keVmag 11-12

Blazars & their powerful jets

Jet (within ~10% AGN). Beam of energetic particles and magnetic field moving close to the speed of light

Line of sight

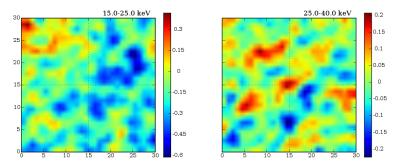
0 0

Blazar observer

Supermassive black hole with accretion disc

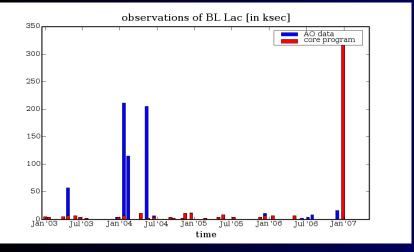
Effects of the jet:
Relativistic beaming
Superluminal motion
Featureless continuum
Gamma rays
Rapid variability

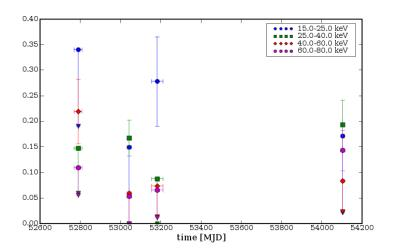
BL Lac [centered at 330.68, 42.29]

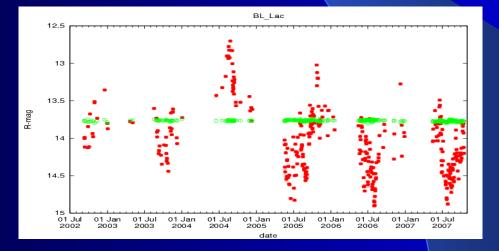




Composition of Integral public data used Light curve IBIS Light curve optical





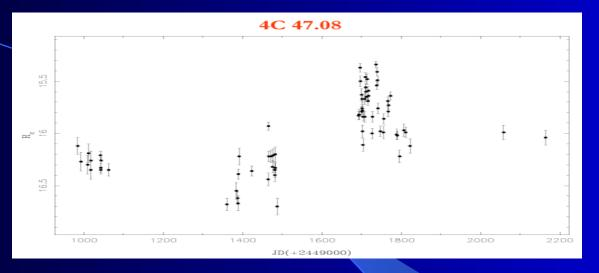


ga Workshop 2009

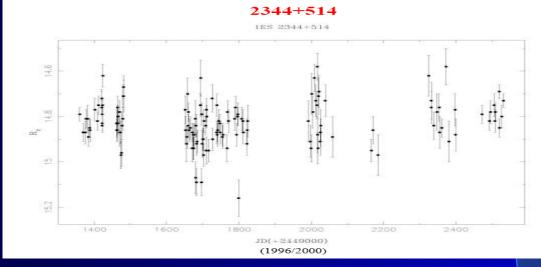
BL Lac is well studied but

Most of the GPS blazars are poorly investigated and poorly understood

The study with Sonneberg Observatory Archival Plates reveals that most of these objects are optically variable, hence a gamma ray variability can be expected - the LCs may be revealed by RTs

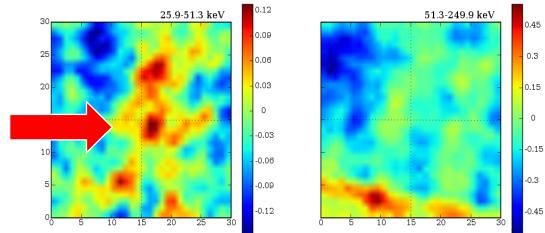


Optical monitoring of GPS blazars (Tosti, Rizzi et al. 2000)



Malaga Workshop 2009

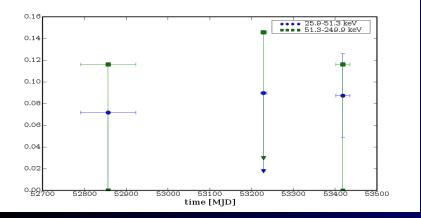
4C 47.08 [centered at 45.90, 47.27]



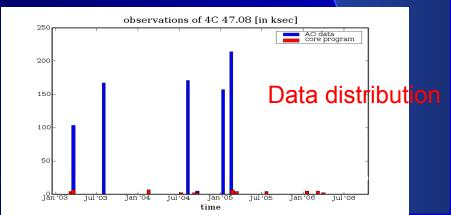
4C47.08 P & Public) OMC

MJD 52701.324 - 53461 495

IBIS image



expos. 668.30 ksec IOMC_3314000028.fits Plotting 24 points. Skipping 6 (bad magnitude) 8 1675 1675.2 1675.5 1675.8 1676 1676.2 1676.5 1676.8 Barycentric INTEGRAL Julian Date (BARYTIME) Good □ Centroid too far from source coord. ▲ Brightest pixel forced Bad Centroid Bad PSF Bad Pixels Bad Background Mosaid



IBIS light curve

Malaga Worksh

15.250

15.275

15.300

15.325

15.350

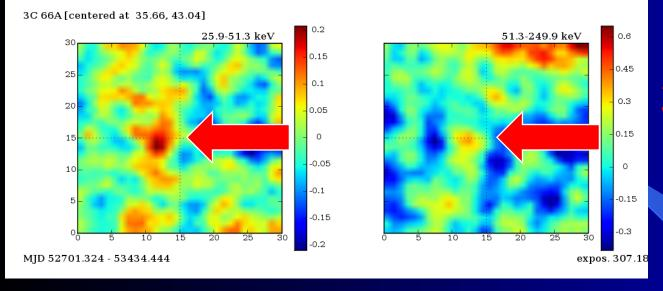
15.375 \$ 15.400 15.425 MAG 15.450 15.475 E 15.500

15.525 15.550

15.575 15 600

15.625 15.650 15.675

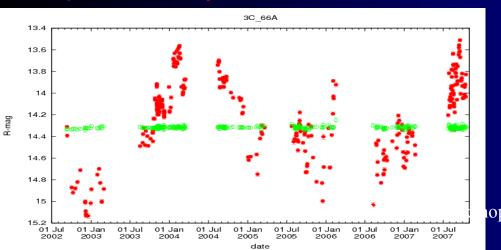
1674.8

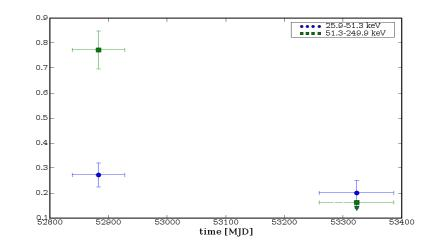


Visible by IBIS only during the optical flare shown below

Invisible other times

MJD interval 52701.32-52849.62 i.e. 148.30 days [Mar 2004 - Jul 2004] time mean 1294.368 +- 44.479 size 60×60 [pixels -0.082×0.082] — exposure 128.563 ksec The flux is (1.66 +- 0.285) 10-11erg/cm2/s Clearly variable





The INTEGRAL AO observation of blazars in outburst

proposal by Pian E. et al. (large collaboration)

E. Pian, L. Foschini, G. Tagliaferri, P. Barr, V. Beckmann, T. Courvoisier, A. De Angelis, G. Di Cocco, N. Gehrels, G. Ghisellini, P. Giommi, P. Grandi, R. Hudec, G. Malaguti, L. Maraschi, A. Marcowith, G. Palumbo, M. Persic, T. Pursimo, C. Raiteri, T. Savolainen, M. Sikora, A. Sillanpää, S. Soldi, L. Takalo, M. Tornikoski, G. Tosti, A. Treves, M. Türler, E. Valtaoja, M. Villata, R. Walter

optical and/or X-ray monitoring (RXTE ASM, others)

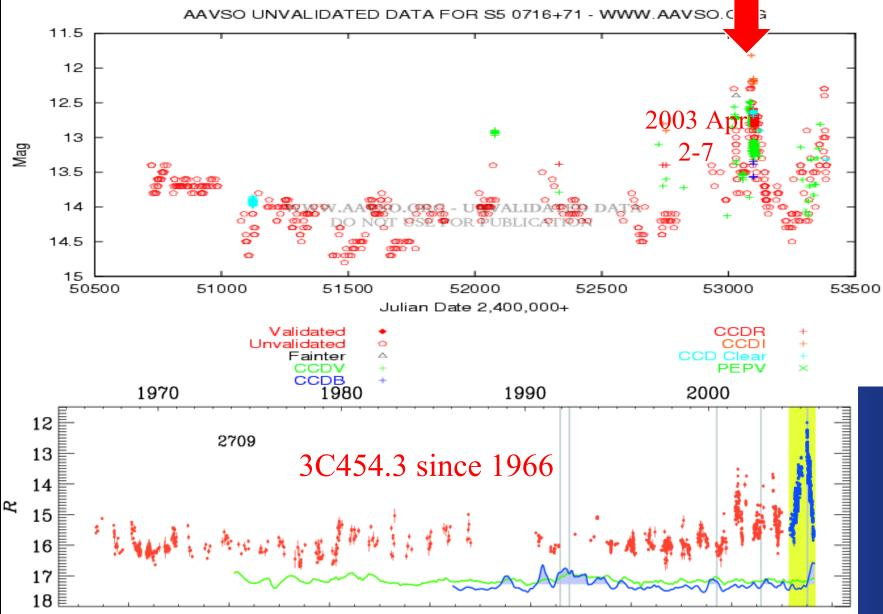
of flaring activity of a large list of blazars

or, alternatively, soft gamma-ray monitoring by INTEGRAL itself (serendipitous detection of a flaring blazar in the IBIS FOV)

ToO INTEGRAL observation activated meeting the "trigger criteria" (major flaring event)


coordinated with XMM Newtonga Too On program

INTEGRAL ToO Observation

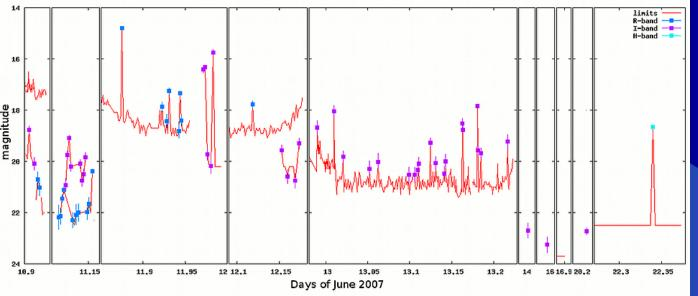


New Types of Optically Variable Objects

GRB 070610: Flares from a peculiar galactic burst



The missing link between magnetars and DINs ? Castro-Tirado et al, Nature 2008



40 flare episodes Up to I~16, timescales of ~20sec - 7 min Amplitudes activity, 4 Galactionitudes

A new magnifestation of magnetar activity, 4 becoming one of the Malfe Works he model and Galactionity ones becoming active in 104 vr

... and what this means for robotic observations

- New type of optical variable object ("star") manifested
- Short (~1 to 2 mins) intense (up to mag 7) numerous (~40 in 2 days) flares
- Peak magnitude I ~ 14.8 accessible by a digital CCD camera & lens
- Expected recurrence but cannot be predicted
- Occurs in Galactic plane
- Monitoring of microquasars
- Visible variable sky changes! We can see magnetars but also objects up to billions light years far (naked eye GRBs)

Role 3

 Delivering Supplementary Optical Data for non-HE satellites
 Example: ESA Gaia

Gaia: ESA Mission

Unraveling the chemical and dynamical history of our Galaxy

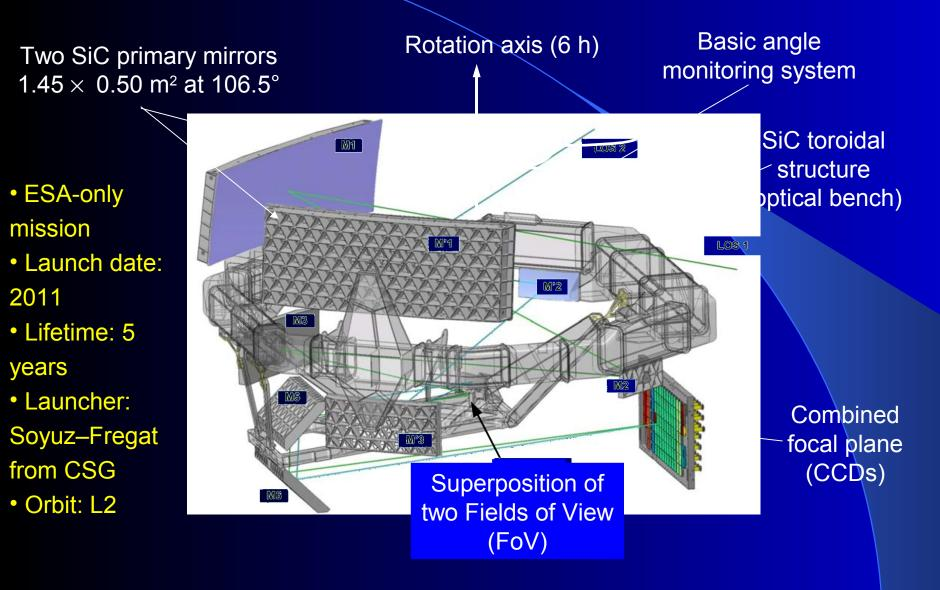
Albeit focusing on astrometry, Gaia will also provide Spectrophotometry for all objects down to mag 20 over 5 years operation period. Typically 30 to 300 measurements per object Including optical counterparts of HE sources. ³⁴

Gaia: Complete, Faint, Accurate

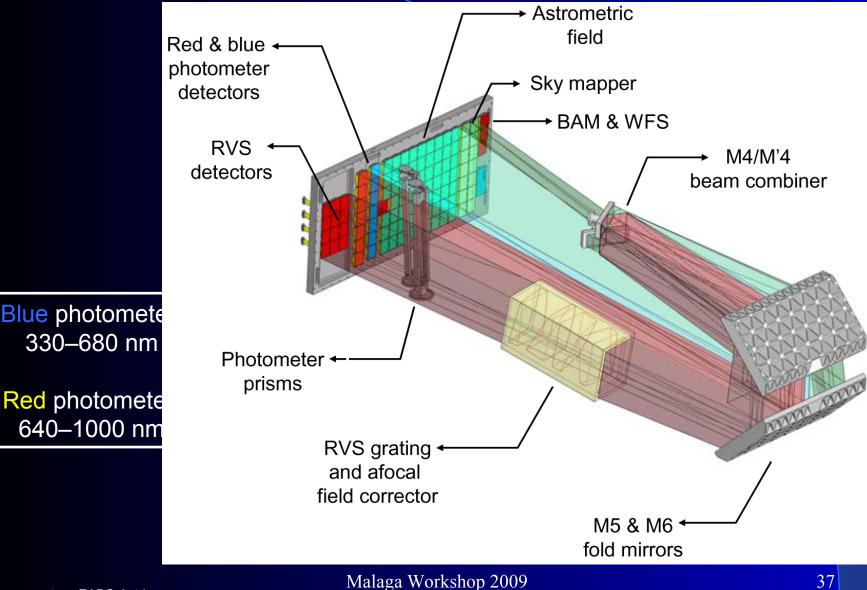
	Hipparcos	Gaia
		20 mag
		20 mag
		6 mag
		26 million to $V = 15$
		250 million to $V = 18$
		1000 million to $V = 20$
		1 Mpc
		5 x 10 ⁵
		$10^6 - 10^7$
		7 μ arcsec at V = 10
		10-25 µarcsec at V = 15
		$300 \mu \text{arcsec} \text{ at V} = 20$
		Low-res. spectra to $V = 20$
		15 km/s to V = 16-17
Observing	Pre-selected	Complete and unbiased

detection and dating of all spectral types and Galactic populations
 detection and characterisation of yariability for all spectral types

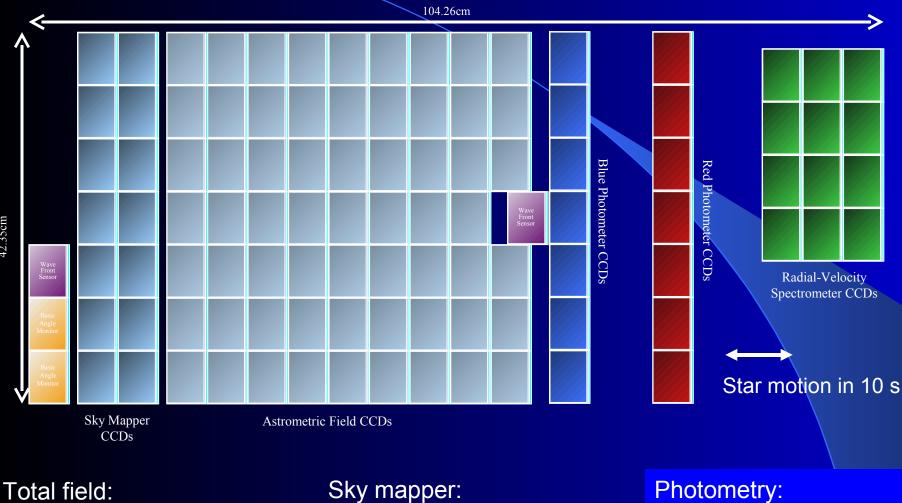
Payload and Telescope



Photometry Measurement Concept



Focal Plane



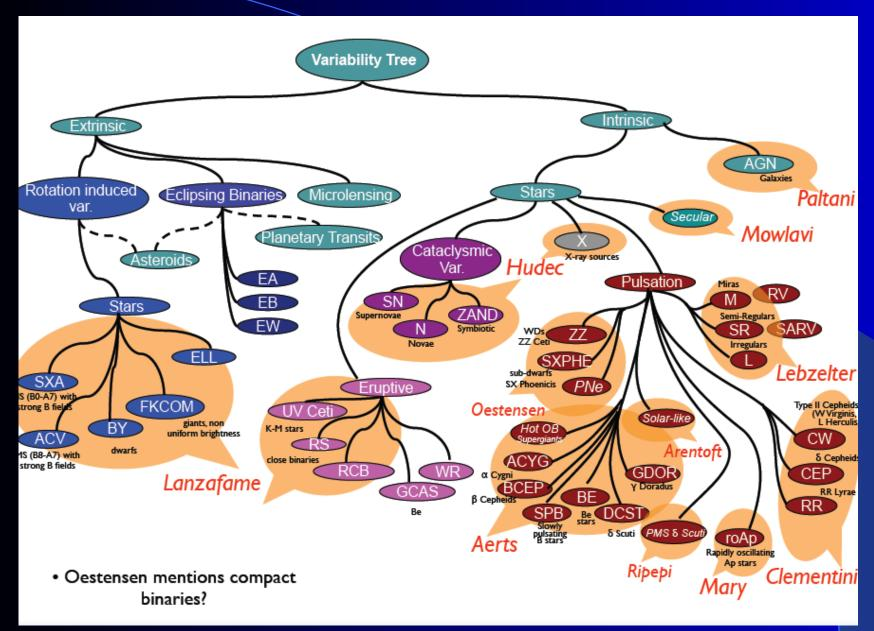
- active area: 0.75 deg²
- CCDs: 14 + 62 + 14 + 12
- 4500 x 1966 pixels (TDI)
- pixel size = $10 \mu m \times 30 \mu m$
 - = 59 mas x 177 mas

- detects all objects to 20 mag
- rejects cosmic-ray events
- FoV discrimination

Astrona et Workshop 2009

- total detection noise: 6 e

- two-channel photometer
- blue and red CCDs
- Spectroscopy:
 - high-resolution spectra
- red CCDs

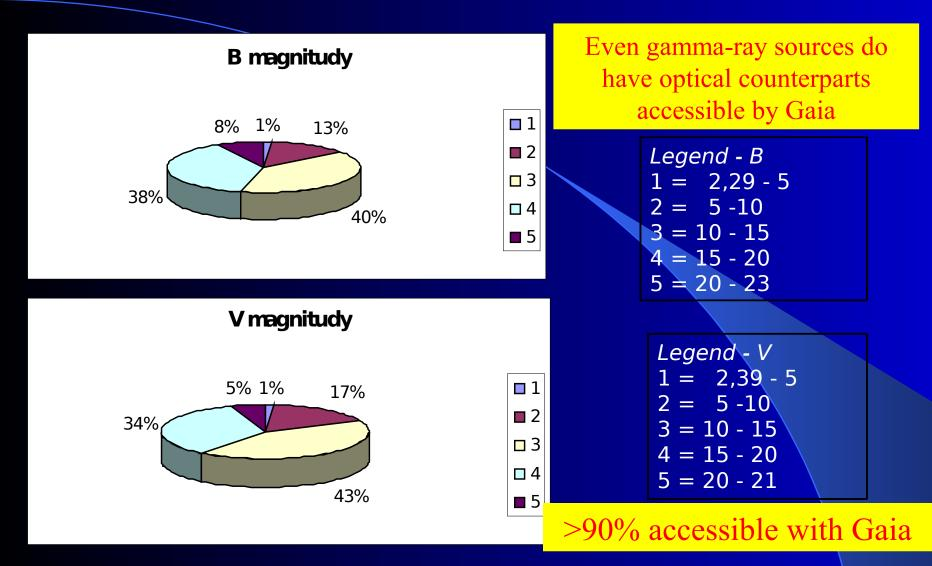






Gaia CU7 Subworkpackages on Optical **Counterparts of High-Energy Sources and on CVs René Hudec & Collaborator**

Malaga Workshop 2009



Optical B and V magnitudes of optically identified INTEGRAL gamma-ray sources ... most are brighter than mag 20, and more than half are brighter than mag 15

Some examples

LMXRB
 HMXRB
 Gptical Afterglows and Optical Optical Afterglows and Optical Content of Content

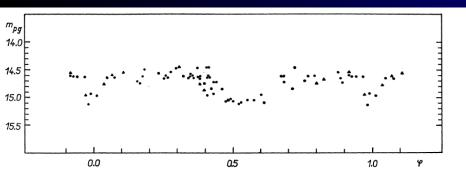


Fig. 9. The inactive state light curve of HZ Her. The circles = J. D. 242 8630 \dots 9789, the triangles = J. D. 242 7543 \dots 7657.

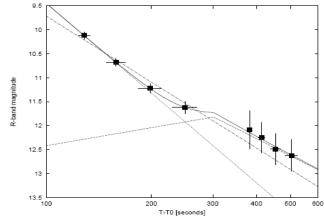
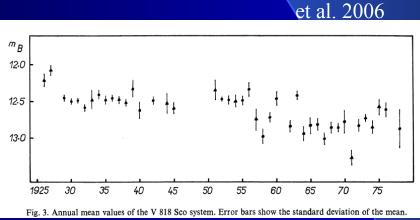


Fig. 3. The R-band afterglow lightcurve of GRB 060117. The lightcurve is fitted as a superposition of reverse shock (dotted line) and forward shock (dashed line). The linear fit is plotted by a dot-and-dash line.



Long-term optical changes of Sco X-1/V818 Sco, Hudec 1981

Inactive state optical LC of Her X-1/HZ Her, Hudec and Wenzel 1998

Optical LC of OT of

GRB060116, Jelinek

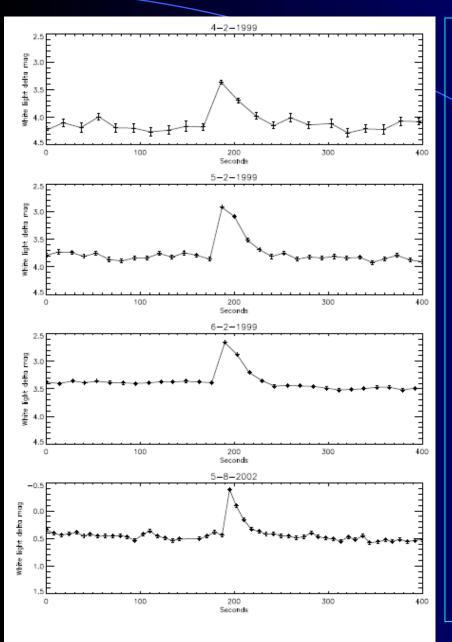


Fig. 1. Optical bursts in the light curves of UW CrB.

Rapidly evolving light curves of some LMXRB, Muhli et al., 2004

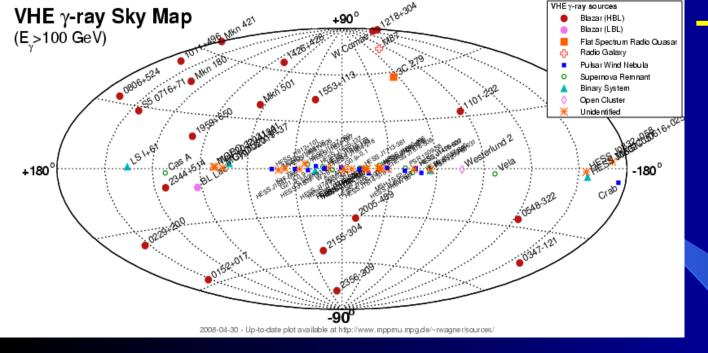
Thermonuclear bursts related to NS?

Gaia: Optically faint LMXB often suffer by poor optical coverage/analyses, especially on long-term time scales. Here can Gaia provide important inputs.

RT support for Gaia: Supplementary ground-based observations Involved: BART. BOOTES, FRAM, ... Goal: 1. To confirms events found by satellite 2. To deliver supplementary photometric data (better sampling)

Role 4

- Delivering Supplementary Optical Data for CTA
- The CTA Cerenkov Telescope Array, albeit not being a satellite, is in many aspects similar to satellite projects (see also CTA effort at ISDC)
- Need robotic monitoring of VHE sources, and alert system for TeV flaring triggers



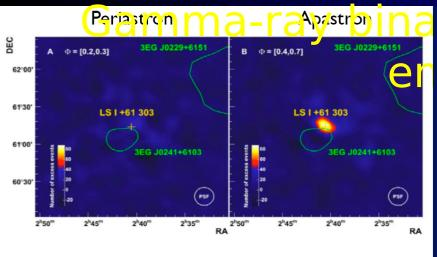
The VHE Sky

..... and some optical magnitudes LSI +61 303 mag_v 10 HESS J0632+058 mag v 9.08 mag v 13.2 Centaurus X3 PSR B1259-63 mag v 10.6 HESS J1747-281 mag v 9.25 mag v 11.4 HESS J1825-137 LS 5039

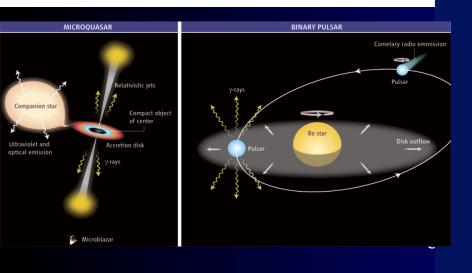
The VHE sky is dominated by objects which are (in many cases) also sources of optical emission

mag v 11.23 Malaga Workshop 2009

LSI +61 303: TeV source, optical mag 10



MAGIC images of LS I +61 303 showing time variability, astro-ph/0605549



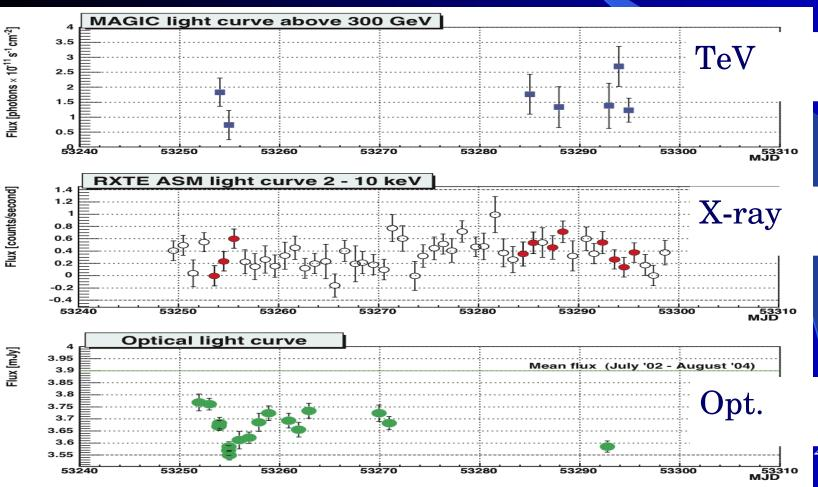
High Mass x-ray binary at a Optical companion is a B0 Ve star of 10.7 mag with a circumstellar disc neutron star High eccentricity or the orbit Modulation of the emission from radio to x-rays with period 26.5

days attributed to orbital period

Secondary modulation of period
 4 years attributed to changes in
 the Be star equatorial disc

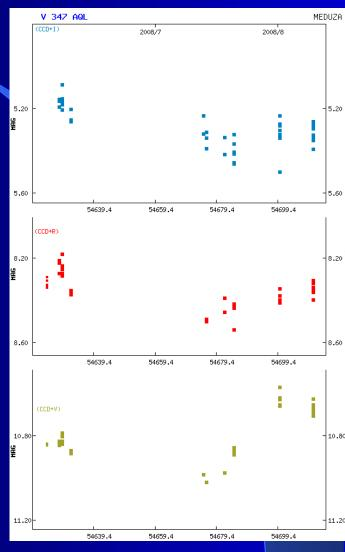
1ES1959+650(z=0.047)

- Blazar famous for the orphan flare in 2002
- MAGIC: Significant signal in only 6h of effective obs. time ApJ, 639 (2006), 761



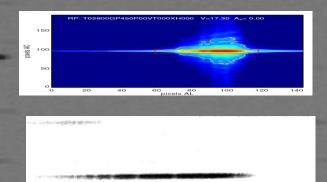
Unknown Discoveries

- Puzzling poorly investigated Variable stars at positions of UHE sources
- the variable M6 star V* V347 Aql, with coordinates J2000.0 ICRS position of RA=19h08m01.3s, DEC=+06d18'27 B 11.5 mag
- Within the error box of the new VHE source HESS J1908+063
- T Tauri star?
- Oxygen rich irregular variable? IRAS source
- LC unknown object at B 11 Good target for optical monitoring and investigations by RTs





• The role of focal devices: a spectral alternative



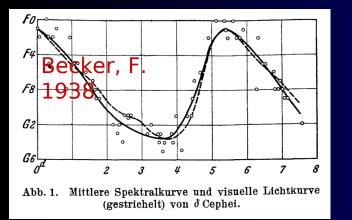
Simulated low dispersion Gaia spectrum

Real low dispersion spectrum from digitised Schmidt spectral plate

Digitized spectral Schmidt telescope plate, Sonneberg Observatory

Malaga Workshop 2009

Spectral Type Variability of Cepheids, Miras & Peculiar Stars



All classical Cepheids definitely vary their spectral types. At maximum, they all have types around F5-F8. At minimum, the longer the period, the later is the spectral type (to K2) (Samus, 2008)

Spectral ty changes of peculiar stars: FG Sagittae changed its spectral typ from B to M (Chalonge al 1977)

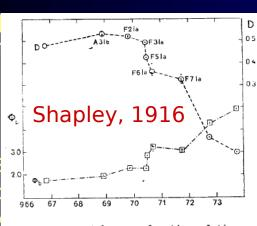
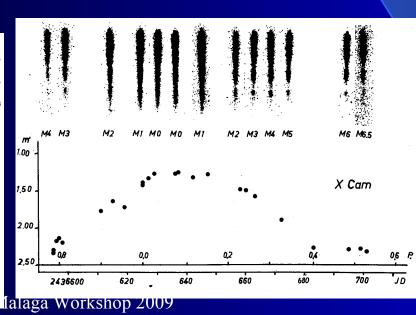


Fig. 1. D and Φ_b as a function of time. The corresponding BCD spectral types are indicated. The 1966 values are from Roark, 1968. Small black dots: individual measurements.





Amplitude 1.4 mag in R

Conclusions

- The HEA objects in many cases exhibit optical (and variable emission) accessible by ground based RTs
- The optical data are important for multispectral analyses of the sources
- Despite of many RTs available there is still lack of optical LCs for satellite triggers
- Even small apertures may contribute as some sources are brighter than mag 12
- The RTs play a important role even in satellite projects
- in visible light (Gaia)
- Not just photometry but also low dispersion spectroscopy is important

The End